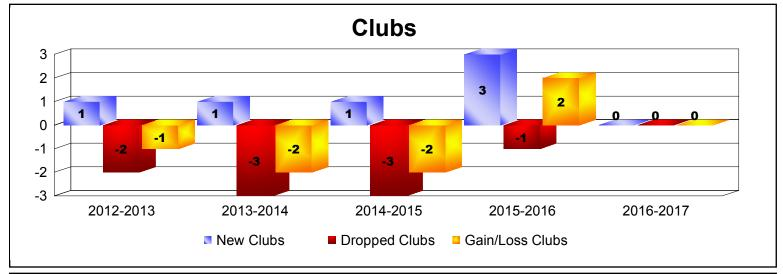
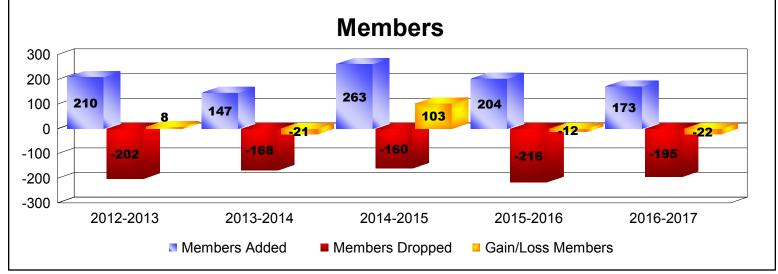
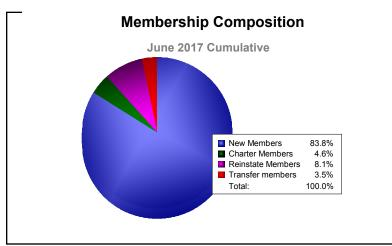
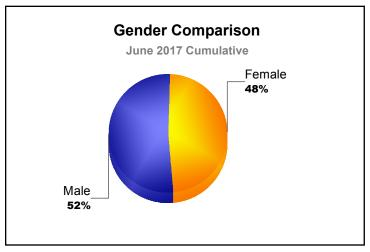
District 310 A1 As of June 2017 Cumulative

Year	New Clubs	Dropped Clubs	Gain/ Loss Clubs	New Members	Charter Members	Reinstate Members	Transfer Members	Total Member Added	Total Members Dropped	Gain/ Loss Members
2012-2013	1	-2	-1	119	20	70	1	210	-202	8
2013-2014	1	-3	-2	108	23	14	2	147	-168	-21
2014-2015	1	-3	-2	213	29	17	4	263	-160	103
2015-2016	3	-1	2	91	95	16	2	204	-216	-12
2016-2017	0	0	0	145	8	14	6	173	-195	-22
Average	1	-2	-1	135	35	26	3	199	-188	11









MBR0065 Page 1 of 1 7/21/2017 12:53:33PM